

WELCOME -MARY JANE STANCHINA

"Work-based learning is what we have always done, with new language and some new requirements."





INTRODUCTIONS

CTE Administrators, CTE instructors, School Counselors & EMIS Coordinators

WHY WBL? 02



04

05



TRACKING WBL HOURS

QUESTIONS / DISCUSSION



WHY WBL?



PROVIDES CAREER EXPLORATION & PROFESSIONAL SKILL DEVELOPMENT



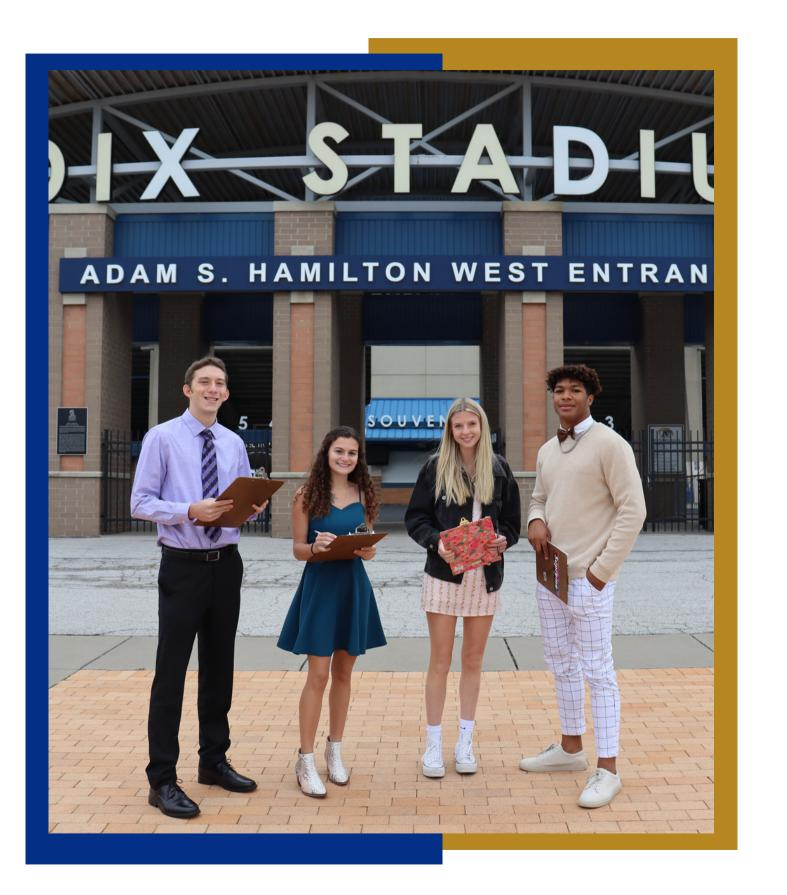
EXPANDS LEARNING TO "REAL WORLD" AND STRENGTHENS RELATIONSHIPS WITH BUSINESSES & INDUSTRY





WBL HOURS ARE NOW TRACKED BY ODE & USED AS A PERFORMANCE INDICATOR







Ŝ-Â

Follow-up report indicates students' postsecondary education or advanced training, military enlistment, employment or apprenticeship.

3 PERFORMANCE MEASURES

There are 3 performance measure that are aligned to Quality Program Review and the CTPD report card. They are:

TECHNICAL SKILL ATTAINMENT

Based on WebXam scores

POST-PROGRAM PLACEMENT

WORK-BASED LEARNING

measures the % of CTE concentrators that have participated in a minimum of 250 hours

WBL -PERFORMANCE INDICATOR DATA

2022 & 2023 GRADUATES

Required to report & will appear on QPR but will be "held harmless""

2024 GRADUATES

Goal is to have 15% of students per pathway participate in 250 WBL hours



WORK-BASED LEARNING PATHWAY OPTIONS

01 JOB SITE PLACEMENT AND INTERNSHIP



02 APPRENTICESHIP AND PRE-APPRENTISHIP

02 SCH

03 REMOTE OR VIRTUAL PLACEMENT



ENTREPRENEURSHIP

SCHOOL-BASED ENTERPRISE

WBL ROLES & RESPSONSBILITIES To be reviewed and

signed prior to WBL experience beginning

WBL EVALUATION

WBL

FORMS

WBL should be co-evaluated by both the instructor & employer/mentor throughout the experience WBL AGREEMENT Should be in place prior to the WBL experience beginning

WBLHOURS TRACKER (ONLINE) Students will fill out the google form weekly to track their WBL hours

NEW!

WBL HOUR TRACKING SYSTEM

PROGRAM SPECIFIC

You will be provided a specific Google form & sheet pre-loaded with your rosters


STUDENT DRIVEN

Students will fill out the Google form weekly to track their hours




TRACKS BOTH PROGRAM SPECIFIC HOURS & OTHER JOBS

Students will have the option to report both types of hours on the Google form



SHARED WITH EMIS COORDINATORS & REPORTED ANNUALLY TO ODE







ROSTER VERIFICATIONS Student rosters on the Google sheets will be updated over the summer & as schedules change in early Fall



Brainstorm potential new WBL opportunities for your students & talk to your colleagues to share ideas

NEXT STEPS

NEED MORE SUPPORT?

I will be making visits in the fall to help train teachers & students

ADDITIONAL OPPORTUNITIES